chartwells:



Big Spring School District - Food

Service

May 1, 2023 7:00 PM



What is Offer vs Serve?

- Allows students to decline a certain number of food items
- Minimizes food waste and encourages schools to offer more food choices
- Is mandatory for grades 9-12
 - Optional for all other grade levels

Lunch Regulations

- All 5 components must be offered
 - Protein
 - Grain
 - <u>Veggie</u>
 - Fruit
 - Milk
- Students must choose 3 of the 5, with ONE being a fruit or vegetable
- Serving sizes must be equal to the minimum requirement
- Students must take a full serving to count toward a reimbursable meal
- Each meal component must be priced as a unit
- Students have the option to refuse items, schools cannot require students to take any particular item

USDA Lunch Meal Pattern

Component	Lunch			
Requirements: Daily = (d) Weekly = (w)	Grade Group K-5	Grade Group K-8	Grade Group 6-8	Grade Group 9-12
Fruit (cup)	½ (d) 2½ (w) No more than 50% o	$\frac{1}{2}$ (d) 2 $\frac{1}{2}$ (w) $\frac{1}{2}$ (d) 2 $\frac{1}{2}$ (w) 1 (d) 5 of the fruit servings may be in the form of juice over the course of the w		1 (d) 5 (w) course of the week
Vegetables Total (cup)	¾ (d) 3¾ (w)	¾ (d) 3¾ (w)	¾ (d) 3¾ (w)	1 (d) 5 (w)
Dark Green	½ (w)			
Red/Orange	³⁄4 (₩)	³⁄4 (₩)	³⁄4 (₩)	1 ¼ (w)
Beans/Peas (Legumes)	½ (w)			
Starchy	½ (w)			
Other	½ (w)	½ (w)	½ (w)	³⁄4 (w)
Additional	1 (w)	1 (w)	1 (w)	1 ½ (w)
Grains (oz eq)	1 (d) 8 (w) 1 (d) 8 (w) 2 (d) 10 (w) 50% of grains must be whole grain-rich			
Meat/Meat Alternate (oz)	1 (d) 8 (w)	1 (d) 9 (w)	1 (d) 9 (w)	2 (d) 10 (w)
Milk (cup) *	1 (d) 5 (w)	1 (d) 5 (w)	1 (d) 5 (w)	1 (d) 5 (w)

Breakfast Regulations

- All 4 items must be offered
 - 2oz. grain
 - 2 ¹/₂ cup servings of fruits or vegetables (2 most be offered)
 - 1 cup of milk
 - Protein may be substituted for 1oz. of grain
- Students must choose 3 items, with ONE being a ¹/₂ cup of fruit or vegetable
- Serving sizes must be equal to the minimum requirement
- Students must take a full serving to count toward a reimbursable meal
- Each meal component must be priced as a unit
- Students have the option to refuse items, schools cannot require students to take any particular item

Smart Snacks

- Smart Snack Standards is a Federal requirement for all foods sold outside of the national School Lunch Program and School Breakfast Program
- Foods and beverages sold at school that need to meet the requirement
 - Any school food or beverage sold to students during the school day
 - A la carte items, extra meal components and vending
 - Food and beverage fundraisers, unless these items are not intended for consumption during school
 - School day is defined as the midnight before to 30 minutes after the end of the school day

Smart Snack Calculator

Smart Snacks Product Calculator Results	Nutrition Facts Serving State 0.92 oc (about 26-88 g)-0 Servings Per Container		
Snyder's	Amount Par Serving		
Product Name: Whole Grain Mini Pretzels	Caludes 100	Calories from Fat 0	
Serving Size: 26.08 g	Total Fat (g) 0		
	Seturated Part (g) P		
First ingredient: Whole Orain	Trans Ration 8		
ninole oran	Sodium (Jng) 290		
Your whole grain product meets all subject	Carbolyshales		
standards for entries or snack foods.	Sugare (g) 0		
	Vitamin O (%) NR.	Potassiam (%) NA	
	Caldum (NoNA	Dietary Fiber (%) NA	

Smart Snacks Standards for Foods

To qualify as a Smart Snack, a snack or entrée must first meet the general nutrition standards:

- Be a grain product that contains 50 percent or more whole grains by weight (have a whole grain as the first ingredient); or
- Have as the first ingredient a fruit, a vegetable, a dairy food, or a protein food; or
- Be a combination food that contains at least ¼ cup of fruit and/or vegetable (for example, ¼ cup of raisins with enriched pretzels); and
- The food must meet the nutrient standards for calories, sodium, fats, and total sugars.

Nutrient	Snack	Entrée
Calories	200 calories or less	350 calories or less
Sodium	200 mg or less	480 mg or less
Total Fat	35% of calories or less	35% of calories or less
Saturated Fat	Less than 10% of calories	Less than 10% of calories
Trans Fat	0 g	0 g
Total Sugars	35% by weight or less	35% by weight or less

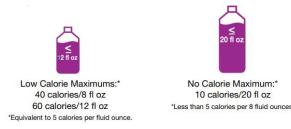
Smart Snacks Standards for Beverages

To qualify as a Smart Snack, a beverage must first meet the general nutrition standards:

- Unflavored or flavored fat-free milk, unflavored low-fat milk, and milk
- 100% fruit or vegetable juice, with or without carbonation
- 100% fruit or vegetable juice diluted with water, with or without carbonation, and with no added sweeteners



• Low- and no-calorie beverages, with or without caffeine and/or carbonation; calorie-free, flavored water (high school only)





School Lunch in Action










































































School Breakfast in Action























Discovery Kitchen

Celebrating our last Discovery Kitchen, for the School year 2022-2023, with....







Monday, May 8th Oak Flat Wednesday, May 10th Mount Rock Thursday, May 11th Newville

Tis the season for dirt digging and seed planting to nourish our soul, mind and body.

Students will observe basil in its growing stages, while having an opportunity to smell, see and taste the ingredients used in making Basil Pesto.

Students will receive an extra special treat – Seed paper to take home and plant!

















Discovery Kitchen – MS Edition











Pop-Ups





























Tinker Club Fun










Impact



Thank you Deb for always being at the growler bright and early in the morning and always being SO sweet and happy and caring to us! You are the only growler lady we will get out of class to come see! Your the best part of our day! Now let's go win us some freak in dodgeball!









Catering





















Proposed Final Budget and Bond Update

May 1, 2023



G.O. Bond 2023

- \$11.5 million in new money
- Refinanced the 2018 Bond
 - Savings of \$700,759
- Interest Rate 2.8%
- Callable March 2030
- Big Spring Rate is AA-/Stable
- Settlement will be June 5th

Local Effort Re	equiremen	ts				
	7	8	9	10	11_	12
_	Fiscal	G.O. Bonds	G.O. Bonds	G.O. Bond	G.O. Bond	Total
/	Year	Series of	Series of	Series of	Series of	Local
	Ended	2017	2018	2021	2023	Effort
6/3	30/2023	411,371	384,434	3,335,000		4,130,804
6/3	30/2024	411,275		3,242,915	701,334	4,355,524
6/3	80/2025	474,645		3,315,799	947,275	4,737,719
6/3	80/2026	3,286,671			947,144	4,233,814
6/3	30/2027	3,286,459			947,013	4,233,471
6/3	30/2028	3,284,555			946,881	4,231,436
6/3/	80/2029	1,608,815			2,021,750	★ 3,630,565
6/3	80/2030				3,502,750	3,502,750
	30/2031				3,507,000	3,507,000
6/3/	80/2032				3,509,500	3,509,500
6/3/	80/2033				3,505,000	3,505,000
6/3/	80/2034				3,478,500	3,478,500
6/3	80/2035				3,480,750	3,480,750
e	Totals	12,763,791	384,434	9,893,714	27,494,896	50,536,834
Prir	ncipal*:	12,605,000	0	7,305,000	18,860,000	38,770,000



	2023/24 - Budget Options		
	1.00%	1.25%	1.50%
Mill Value @ Assessed Value	\$1,977,315	\$1,977,315	\$1,977,315
Tax Base Growth	1.61%	1.61%	1.61%
Tax Base as of Apr 1st	\$1,977,314,600	\$1,977,314,600	\$1,977,314,600
Previous Mill Total	15.8877	15.8877	15.8877
Index Mills	0.6832	0.6832	0.6832
Exception Mills			
Board Approved Increase	1.00%	1.25%	1.50%
Approved (Proposed) Increase as Mills	0.1588	0.1985	0.2383
Total Mills	16.0465	16.0862	16.1260
Tax Levy - Property Tax Relief	\$30,757,992	\$30,836,491	\$30,915,188
Collection rate	96.0%	96.0%	96.0%
Value of Collected Tax	\$29,527,672	\$29,603,031	\$29,678,581
Total Increase in Tax Collected	\$779,728	\$855,088	\$29,678,581
Mill value @ collected value	\$1,840,132	\$1,840,275	\$1,840,418
Tax on Median Assessed Value	\$2,909	\$2,916	\$2,924
\$	\$38.32	\$45.52	\$52.74
Tax on \$100K Assessed Value	\$1,605	\$1,609	\$1,613
\$ 🔺 / \$100k Assessed Value	\$15.88	\$19.85	\$23.83
Fund Balance To/(From)	(528,213)	(452,854)	(377,304)



FISCAL YEAR 2023-24 BUDGET TIMELINE

Date	Description	Action /Presentation
12/5/2022	Act 1 Resolution	Adoption of Act 1 Resolution, not to exceed the index
1/16/2023	Finance Committee	Preliminary Budget Presentation
2/28/2023	Department Budgets Due	
3/20/2023	Finance Committee	Proposed Final Budget Presentation
4 /17/2023	Finance Committee	Proposed Final Budget Presentation
5/1/2023	Committee of the Whole	Proposed Final Budget Presentation
5/1/2023	Board of School Directors	Adoption of Proposed Final Budget
5/15/2023	Finance Committee	Final Budget Presentation
6/19/2023	Board of School Directors	Adoption of Final Budget - approval of FY24 Millage Rate
Bold - Presentation	-	



Italic - Board Action